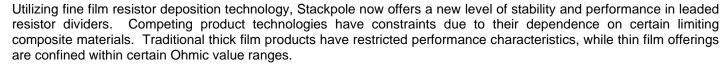

Features:

- Ohmic values to 2,000 G
- Voltage ratings to 40,000 volts
- Ultra-high stability
- Tight tolerances to 0.1%
- Very low noise
- Low TCR to 25 ppm/°C
- Absolute tolerance typically ± 15%
- Resistance ratio = (R1 + R2) / R2 where R1 > R2
- The resistance value = the total resistance value of the part (R1 + R2)
- Custom solutions available
- RoHS compliant and halogen-free



In addition to improving on these limitations, the fine film deposition demonstrates new characteristics, such as a longer high-aspect ratio trace of lower resistivity film.

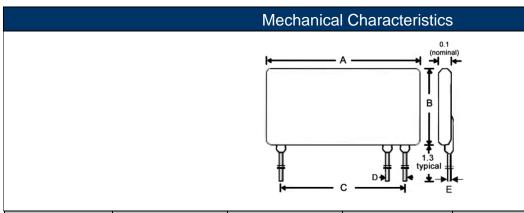
These fine film resistor dividers provide unique design efficiency, versatility and linearity, through the combination of long line, high aspect ratio and higher conductivity film.



Electrical Specifications								
Case Size	Power Rating (W) @ 25 °C	Maximum Voltage Rating (Kv)	TCR (ppm/°C)	Ohmic Range (Ω) and Ratio Tolerance				
				0.1%	0.25%	0.5%	1%	2%, 5%, 10%, 20%
HVD04		4	± 25		1 M - 100 M			
	0.5		± 50	100 K - 100 M		100 K - 1 G		
			± 100	100 K - 100 M		100 K - 10 G		100 K - 50 G
			± 200	100 K -	100 M	100 M - 10 G 100 M - 50 G		M - 50 G
HVD05	1	5	± 25		1 M - 100 M			
			± 50	100 K - 100 M		100 K - 1 G		
			± 100	100 K - 100 M		100 K - 10 G		100 K - 50 G
			± 200	100 K -	100 K - 100 M		100	M - 50 G
HVD10		10	± 25	1 M - 100 M		1 M - 500 M		
	1		± 50	100 K - 100 M	100 K - 500 M	100 K - 10 G		
			± 100	100 K - 100 M	100 K - 500 M	100 K - 10 G	100 K - 50 G	
			± 200	100 K - 100 M	100 K - 100 M	100 M - 10 G	100 M - 50 G	
	2	20	± 25	1 M - 100 M		1 M - 500 M		
HVD20			± 50	100 K - 100 M	100 K - 500 M	100 K - 10 G		
			± 100	100 K - 100 M	100 K - 500 M	100 K - 10 G	100	K - 50 G
			± 200	100 K - 100 M	100 K -100 M	100 M - 10 G	100	M - 50 G
HVD30	3	30	± 25	1 M - 100 M		1 M - 500 M		
			± 50	100 K - 100 M	100 K - 500 M	100 K - 10 G		
			± 100	100 K - 100 M	100 K - 500 M	100 K - 10 G	100	K - 50 G
			± 200	100 K - 100 M	100 K -100 M	100 M - 10 G	100	M - 50 G
HVD40	6	40	± 25	1 M - 100 M		1 M - 500 M		
			± 50	100 K - 100 M	100 K - 500 M		100 K - 10 G	
			± 100	100 K - 100 M	100 K - 500 M	100 K - 10 G	100	K - 50 G
			± 200	100 K - 100 M	100 K -100 M	100 M - 10 G	100	M - 50 G

Rev Date: 11/19/2018

Performance Characteristics					
Test	Maximum ∆R				
Short Time Overload	0.1%				
Load Life	0.1%				
Temperature Cycle	0.1%				
Moisture Resistance	0.1%				
Shock	0.05%				
Vibration	0.05%				
Dielectric Withstanding Voltage	0.05%				
Resistance to Soldering Heat	0.05%				
Parameter	Typical				
Operating Temperature	-55 ℃ to 150 ℃				
TCR	measured from 25 °C to 75 °C				
Resistance Value	measured at 100V (consult factory for custom test voltages)				

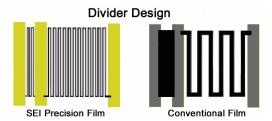


Case Size	A	В	С	D	E	Unit
HVD04	0.500 ± 0.080	0.375 ± 0.030	0.400	0.200	0.025	inches
HVD04	12.70 ± 2.03	9.53 ± 0.76	10.16	5.08	0.644	mm
HVD05	1.000 ± 0.080	0.375 ± 0.030	0.900	0.200	0.025	inches
HVD03	25.40 ± 2.03	9.53 ± 0.76	22.86	5.08	0.644	mm
HVD10	1.500 ± 0.080	0.500 ± 0.030	1.300	0.200	0.025	inches
HVD10	38.10 ± 2.03	12.70 ± 0.76	33.02	5.08	0.644	mm
HVD20	2.000 ± 0.080	0.750 ± 0.030	1.900	0.200	0.025	inches
HVD20	50.80 ± 2.03	19.05 ± 0.76	48.26	5.08	0.644	mm
HVD30	3.000 ± 0.080	0.750 ± 0.030	2.900	0.200	0.025	inches
HVD30	76.20 ± 2.03	19.05 ± 0.76	73.66	5.08	0.644	mm
HVD40	4.000 ± 0.080	0.750 ± 0.030	3.900	0.200	0.025	inches
117040	101.60 ± 2.03	19.05 ± 0.76	99.06	5.08	0.644	mm

Resistive Product Solutions

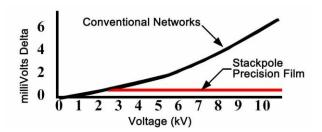
Design Flexibility

The HVD series can accommodate virtually any divider ratio du long serpentine pattern in the fine film manufacturing, combined the utilization of low ohms/square thick film inks. Please contact with custom design needs.



Excellent VCR Tracking:

The VCR is virtually flat over a wide range of values.



RoHS Compliance

Stackpole Electronics has joined the worldwide effort to reduce the amount of lead in electronic components and to meet the various regulatory requirements now prevalent, such as the European Union's directive regarding "Restrictions on Hazardous Substances" (RoHS 3). As part of this ongoing program, we periodically update this document with the status regarding the availability of our compliant components. All our standard part numbers are compliant to EU Directive 2011/65/EU of the European Parliament as amended by Directive (EU) 2015/863/EU as regards the list of restricted substances.

RoHS Compliance Status							
Standard Product Series	Description	Package / Termination Type	Standard Series RoHS Compliant	Lead-Free Termination Composition	Lead-Free Mfg. Effective Date (Std Product Series)	Lead-Free Effective Date Code (YY/WW)	
HVD	High Voltage Leaded Resistor Dividers	Radial Special	YES	96.3/3.7 Sn/Ag	Always	Always	

"Conflict Metals" Commitment

We at Stackpole Electronics, Inc. are joined with our industry in opposing the use of metals mined in the "conflict region" of the eastern Democratic Republic of the Congo (DRC) in our products. Recognizing that the supply chain for metals used in the electronics industry is very complex, we work closely with our own suppliers to verify to the extent possible that the materials and products we supply do not contain metals sourced from this conflict region. As such, we are in compliance with the requirements of Dodd-Frank Act regarding Conflict Minerals.

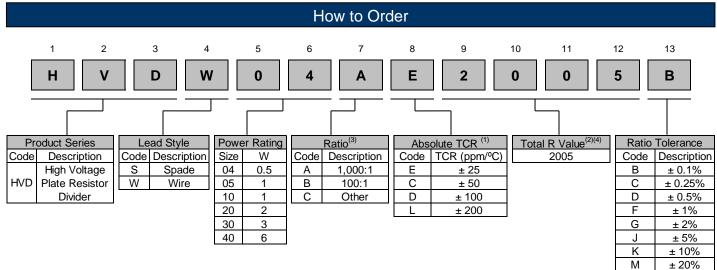
Compliance to "REACH"

We certify that all passive components supplied by Stackpole Electronics, Inc. are SVHC (Substances of Very High Concern) free and compliant with the requirements of EU Directive 1907/2006/EC, "The Registration, Evaluation, Authorization and Restriction of Chemicals", otherwise referred to as REACH. Contact us for complete list of REACH Substance Candidate List.

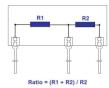
Resistive Product Solutions

Environmental Policy

It is the policy of Stackpole Electronics, Inc. to protect the environment in all localities in which we operate. We continually strive to improve our effect on the environment. We observe all applicable laws and regulations regarding the protection of our environment and all requests related to the environment to which we have agreed. We are committed to the prevention of all forms of pollution.



- Note (1): TCR tracking typically < 25% of the absolut TCR to a minimum of 10 ppm/°C
- Note (2): Express value as a four digit number, the first three numbers are the significant value and the fourth number is the number of zeros
- Note (3): Resistance ratio = (R1 + R2 / R2 where R1 > R2)



- Note (4): The resistance value = the total resistance value of the part (R1 + R2)
- Note (5): Parts come in bulk packaging. MOQ = 50 pieces.