NOT RECOMMENDED FOR NEW DESIGNS **USE FS1A-LTP~FS1M-LTP SERIES**



Micro Commercial Components

Micro Commercial Components 20736 Marilla Street Chatsworth CA 91311

Phone: (818) 701-4933 Fax: (818) 701-4939

FS1A **THRU** FS₁M

Features

- Lead Free Finish/Rohs Compliant (Note1) ("P"Suffix designates Compliant. See ordering information)
- Epoxy meets UL 94 V-0 flammability rating
- Moisture Sensitivity Level 1 Easy Pick And Place
- High Temp Soldering: 260 °C for 10 Seconds At Terminals
- Superfast Recovery Times For High Efficiency
- Halogen free available upon request by adding suffix "-HF"

- Maximum Ratings
 Operating Temperature: -50°C to +150°C
- Storage Temperature: -50°C to +150°C
- Maximum Thermal Resistance; 15°C/W Junction To Lead
- Maximum Thermal Resistance; 88°C/W Junction To Ambient

MCC	Device	Maximum	Maximum	Maximum
Catalog	Marking	Recurrent	RMS	DC
Number	Marking	Peak Reverse	Voltage	Blocking
T turns or		Voltage	vollage	Voltage
FS1A	FS1A	50V	35V	50V
FS1B	FS1B	100V	70V	100V
FS1D	FS1D	200V	140V	200V
FS1G	FS1G	400V	280V	400V
FS1J	FS1J	600V	420V	600V
FS1K	FS1K	800V	560V	800V
FS1M	FS1M	1000V	700V	1000V

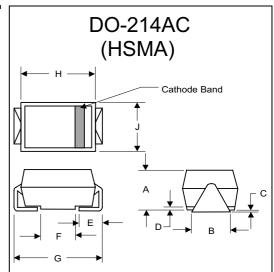
Electrical Characteristics @ 25°C Unless Otherwise Specified

Average Forward current	I _{F(AV)}	1.0A	T _a = 90°C
Peak Forward Surge Current	I _{FSM}	30A	8.3ms, half sine
Maximum Instantaneous Forward Voltage	V _F	1.30V	I _{FM} = 1.0A; T _J = 25°C*
Maximum DC Reverse Current At Rated DC Blocking Voltage	I _R	5μΑ 200μΑ	T _J = 25°C T _J = 125°C
Maximum Reverse Recovery Time FS1A-G FS1J FS1K-M	T _{rr}	150ns 250ns 500ns	I _F =0.5A, I _R =1.0A, I _{rr} =0.25A
Typical Junction Capacitance	CJ	50pF	Measured at 1.0MHz, V _R =4.0V

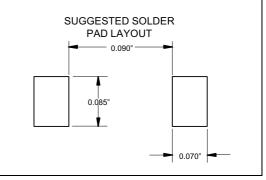
^{*}Pulse test: Pulse width 200 µsec, Duty cycle 2%

Note: 1. High Temperature Solder Exemptions Applied, see EU Directive Annex 7.

1 Amp Fast Recovery Silicon Rectifier 50 to 1000 Volts



DIMERIORIO						
	INCHES		MM			
DIM	MIN	MAX	MIN	MAX	NOTE	
Α	.078	.116	1.98	2.95		
В	.067	.089	1.70	2.25		
С	.002	.008	.05	.20		
D		.02	_	.51		
E	.035	.055	.89	1.40		
F	.065	.096	1.65	2.45		
G	.205	.224	5.21	5.69		
Ι	.160	.180	4.06	4.57		
J	.100	.112	2.57	2.84		

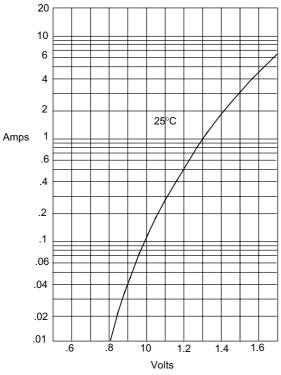


FS1A thru FS1M

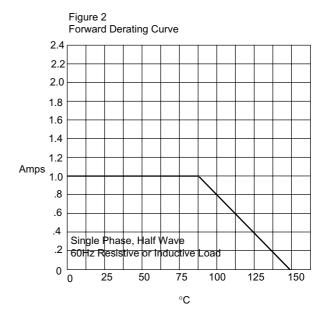
•M•C•C•

Micro Commercial Components



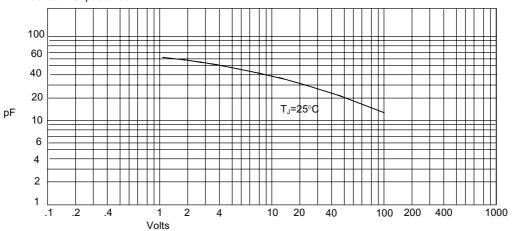


Instantaneous Forward Current - Amperesversus Instantaneous Forward Voltage - Volts



Average Forward Rectified Current - Amperes/ersus Ambient Temperature -°C



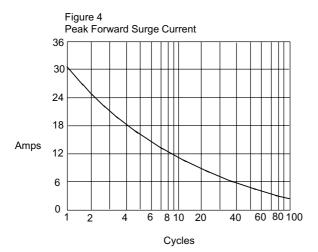


Junction Capacitance - pF*versus* Reverse Voltage - Volts

FS1A thru FS1M



Micro Commercial Components



Peak Forward Surge Current - Amperesversus Number Of Cycles At 60Hz - Cycles

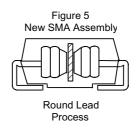
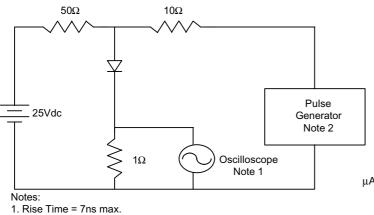


Figure 6 Reverse Recovery Time Characteristic And Test Circuit Diagram



Input impedance = 1 megohm, 22pF

2. Rise Time = 10ns max.

Source impedance = 50 ohms

3. Resistors are non-inductive

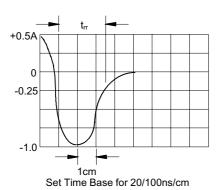
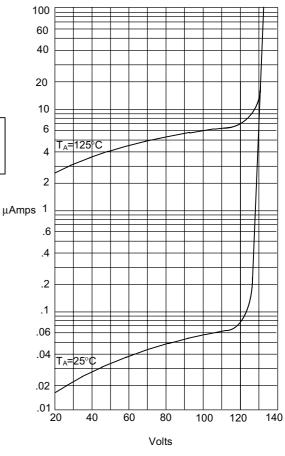


Figure 7 Typical Reverse Characteristics



Instantaneous Reverse Leakage Current - MicroAmperesversus Percent Of Rated Peak Reverse Voltage - Volts



Micro Commercial Components

Ordering Information:

Device	Packing		
Part Number-TP	Tape&Reel: 3Kpcs/Reel		

Note: Adding "-HF" suffix for halogen free, eg. Part Number-TP-HF

IMPORTANT NOTICE

Micro Commercial Components Corp. reserves the right to make changes without further notice to any product herein to make corrections, modifications, enhancements, improvements, or other changes. **Micro Commercial Components Corp.** does not assume any liability arising out of the application or use of any product described herein; neither does it convey any license under its patent rights, nor the rights of others. The user of products in such applications shall assume all risks of such use and will agree to hold **Micro Commercial Components Corp.** and all the companies whose products are represented on our website, harmless against all damages.

LIFE SUPPORT

MCC's products are not authorized for use as critical components in life support devices or systems without the express written approval of Micro Commercial Components Corporation.

CUSTOMER AWARENESS

Counterfeiting of semiconductor parts is a growing problem in the industry. Micro Commercial Components (MCC) is taking strong measures to protect ourselves and our customers from the proliferation of counterfeit parts. MCC strongly encourages customers to purchase MCC parts either directly from MCC or from Authorized MCC Distributors who are listed by country on our web page cited below. Products customers buy either from MCC directly or from Authorized MCC Distributors are genuine parts, have full traceability, meet MCC's quality standards for handling and storage. MCC will not provide any warranty coverage or other assistance for parts bought from Unauthorized Sources. MCC is committed to combat this global problem and encourage our customers to do their part in stopping this practice by buying direct or from authorized distributors.

Mouser Electronics

Authorized Distributor

Click to View Pricing, Inventory, Delivery & Lifecycle Information:

Micro Commercial Components (MCC):

FS1D-LTP FS1K-LTP FS1M-LTP FS1G-LTP FS1J-LTP FS1A-LTP FS1B-LTP FS1M-TP