

Single high speed RS485 isolation transceiver module (automatic switching)



FEATURES

- Integrated high efficient isolated DC-DC converter
- High baud rate of up to 115200bps
- Two-port isolation test voltage(2.5kVDC)
- Operating ambient temperature range: -40° to +85°
- The bus supports maximum 32 nodes
- Set isolation and ESD bus protection in one
- Automatic send and receive data function

The main function of the TD301D485H-A / TD501D485H-A series is to convert a logic level signal into isolated RS485 differential level signals. The special integrated IC technology of the RS485 transceiver achieves isolation between the power supply and the signal lines isolation, does RS485 communication and protects the bus all in one and the same module. The product's isolated power supply withstands a test voltage of up to 2500VDC. In addition, the product features an automatic switching function, that no longer requires the need to pass through the node to send and receive control signals, which to a certain extent, reduces the design complexity. Also, they can easily be embedded in the user's end equipment, to achieve fully functional RS485 network connections.

Selection Guide							
Certification	Part No.	Power input (VDC)	Baud rate (bps)	Static Current (mA)	Max. Operating Current (mA)	Number of Nodes	
EN	TD301D485H-A	3.17-3.45	115200	40	70	32	
	TD501D485H-A	4.75-5.25	115200	40	70	32	

Input Specifications					
Item		Operating Conditions	Value		
Power Input	Static Current	Power on, no communication	≤40mA		
rowei iripai	Send Current	115200bps Square wave communication	≤70mA		
Input Port	Serial Interface	TD301D485H-A	Compatible with + 3.3 V UART interface only		
	Selidi li lielidce	TD501D485H-A	Compatible with + 5V UART interface only		
	Pin Current		$I_{TXD} \leq 2mA$; $I_{RXD} \leq 2mA$;		

Bus Interface				
Item		Operating Conditions	Value	
Output Port	RS485 Bus Interface		Standard RS485 interface, pull-up and pull-down resistors with 4.7k Ω each on A and B channels.	

Transmission Specific	ations						
Item	Operating Conditions	Valu	Value				
Data Rate		1152	115200bps (max.)				
Number of Nodes		Up t	Up to 32 nodes connected on one bus				
Transceiver Control		Half	Half duplex, automatic transmission				
			Input		Output		
	Send status		TXD	Α	В	Line state	
	Coria sidida	-	1	1	0	Normal	
			0	0	1	Normal	
Truth Table			Input		Output		
			A-B		RXD		
	Receive status [©]		- >-10mV		1		
			≤-200mV		0		
			200mV <v<sub>A-V_B<-10mV</v<sub>		Undefined state		

MORNSUN®

MORNSUN Guangzhou Science & Technology Co., Ltd.



General Specifications		
Item	Operating Conditions	Value
Electric Isolation		Two-terminal isolation (input and output are mutually isolated)
Isolation Test	Electric Strength Test for 1 min, leakage current <5mA	2.5kVDC
Operating Temperature		-40°C to +85°C
Transportation and Storage Temperature		-50°C to +105°C
Operating Humidity		10% - 90%
Case Temperature Rise	Ta=25°C	25℃(Typ.)
Safety Standard		EN62368-1(Report)
Safety Class		CLASS III
Application Environment		The presence of dust, severe vibration, shock and corrosive gas may cause damage to the product

Mechanical Specifications			
Case Material Black flame-retardant heat-proof plastic (UL94-V0)			
Dimensions DIP10			
Weight 4.0g (Typ.)			
Cooling Method Free air convection			

Electro	Electromagnetic Compatibility (EMC)					
Emissions CE CISPR32/EN55032		CISPR32/EN55032	CLASS A (see 2-2)			
ETHISSIONS	RE	CISPR32/EN55032	CLASS A (see 2-2)			
	ESD	IEC/EN61000-4-2	Contact ±4kV perf.		perf. Criteria B	
	EFT	IEC/EN61000-4-4	Power supply port ±2kV	(see 2-1))	perf. Criteria B	
Immunity		IEC/EN61000-4-4	Signal port ±1kV	(see 2-3)	perf. Criteria B	
,		0 150 (5) (13000 4.5	Power supply port ±1kV (line to line)	(see 2-1))	perf. Criteria B	
	Surge		Signal port ±2kV (line to line)/ ±4kV (line to ground)	(see 2-3)	perf. Criteria B	

Application Precautions

- 1. Carefully read and follow the instructions before use; contact our technical support if you have any question;
- 2. Do not use the product in hazardous areas;
- 3. Use only DC power supply source for this product. 220V AC power supply is prohibited;
- 4. It is strictly forbidden to disassemble the product privately in order to avoid product failure or malfunction;
- 5. Hot-swap is not supported;
- 6. If the external input of TXD is insufficient, the pull-up resistor should be added according to the situation.

After-sales service

- 1. Factory inspection and quality control are strictly enforced before shipping any product; please contact your local representative or our technical support if you experience any abnormal operation or possible failure of the module;
- 2. The products have a 3-year warranty period, from the date of shipment. The product will be repaired or exchanged free of charge within the warranty period for any quality problem that occurs under normal use.

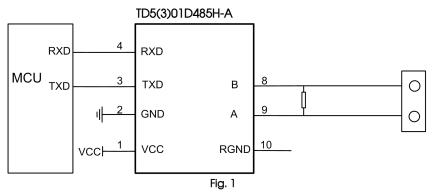
Applied circuit

Refer to the RS485 Isolated Industrial Bus Interface Module Application Manual.



Design Reference

1. Typical application circuit



2. Recommended port protection circuit

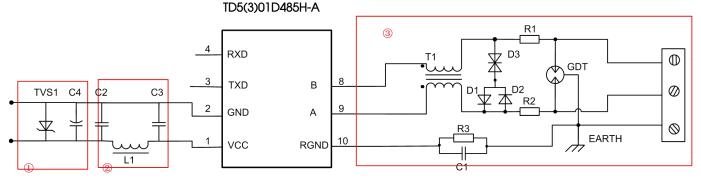


Fig. 2

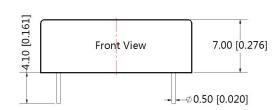
Recommended components and values:

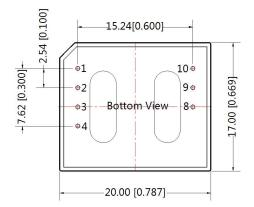
Component	Recommended part, value	Component	Recommended part, value
R3	1M Ω	R1、R2	2.7 Ω /2W
C1	1nF, 2kV	D1、D2	1N4007
TI	ACM2520-301-2P	D3	SMBJ8.5CA
GDT	B3D090L	L1	10uH
C2, C3	1uF/50V	TVS1	SMCJ5.0A (TD1211D485H) / SMCJ6.5A(TD2411D485H)
C4	220uF/10V(Electrolytic capacitor)		

3. For additional information, please refer to our application note on www.mornsun-power.com



Dimensions and Recommended Layout

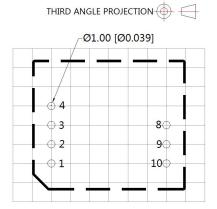




Note:

Unit: mm[inch]

Pin diameter tolerance: $\pm 0.10[\pm 0.004]$ General tolerances: $\pm 0.50[\pm 0.020]$



Note: Grid 2.54*2.54mm

10				
	Pin-Out			
Pin	Mark	Function		
1	VCC	Input Power		
2	GND	GND		
3	TXD	TD_D485H Send Pin		
4	RXD	TD_D485H Receiving Pin		
8	В	TD_D485H B Pin		
9	А	TD_D485H A Pin		
10	RGND	Isolation Power Output RGND		

Notes:

- 1. For additional information on Product Packaging please refer to www.mornsun-power.com. The Packaging bag number: 58040012;
- 2. Unless otherwise specified, parameters in this datasheet were measured under the conditions of Ta=25°C, humidity<75%RH with nominal input voltage and rated output load;
- 3. All index testing methods in this datasheet are based on company corporate standards;
- 4. The above are the performance indicators of the product models listed in this datasheet. Some indicators of non-standard models will exceed the above requirements. For details, please contact our technical staff;
- 5. We can provide product customization service;
- 6. Products are related to laws and regulations: see "Features" and "EMC";
- 7. Our products shall be classified according to ISO14001 and related environmental laws and regulations, and shall be handled by qualified units.

MORNSUN Guangzhou Science & Technology Co., Ltd.

Address: No. 5, Kehui St. 1, Kehui Development Center, Science Ave., Guangzhou Science City, Huangpu District, Guangzhou, P. R. China Tel: 86-20-38601850 Fax: 86-20-38601272 E-mail: info@mornsun.cn www.mornsun-power.com

MORNSUN®

MORNSUN Guangzhou Science & Technology Co., Ltd.